



A partnership firm of Kolte-Patil Lifespaces Pvt. Ltd. and original partners of Amco Landmark Realty

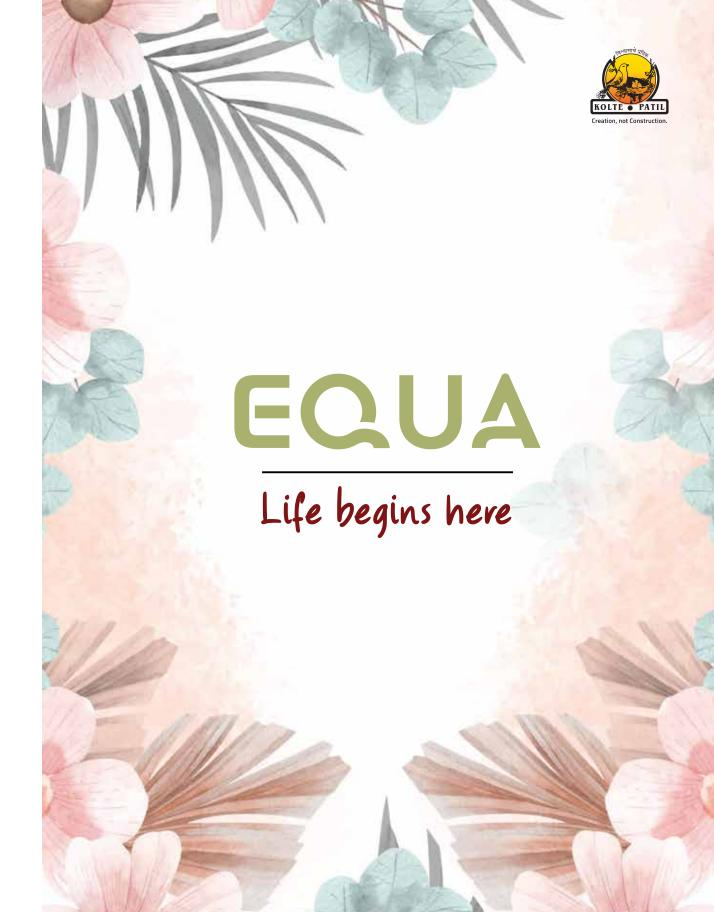
Site Address: Gat No. 1185 B, Near Kalpak Homes, Near Solacia Phase II, RMC Garden Road, wagholi

Registered Office: 56, New Timber Market, Opp Jain Mandir, Bhavani Peth, Pune. Maharashtra - 411042

MahaRERA registration number P52100032093 as EQUA and is available on the website https://maharera.mahaonline.gov.in under registered projects.

Call: 1800-266-6654

Disclaimer: While every reasonable care has been taken in preparing this Brochure, the developer and its agents shall not be held responsible or liable for any inaccuracyin its contents. All representations are believed to be correct and as envisaged by the developer. However, since the project/s is/are under evolution there is a possibility that there may be certain changes in the representations made in this Brochure. Every interested purchaser should take note of this express representation. Further, all art renderings, illustrations, photographs and pictures contained in this Brochure are an artist's impression only and the same should be not be construed to be the final image / view of the final project/s. Photographs do not necessarily represent build standard specifications. Intending purchasers are requested to note that the exact details related to the Project/s shall be enumerated in the Sale and Purchase Agreement that shall to be entered into between the Developer and the Interested Purchaser and shall supersede all statements or representations made prior to signing of such sale and purchase agreement and shall in no way to be modified by any statements or representations made by us or any of our representatives or the marketing agent. This Brochure content does not constitutes an other and / or contract of any type between the Developer/Promoter/Owner and the recipient, all intending purchaser/s in this project/s shall be governed by the terms and conditions envisaged under MAHARERA (Maharashtra Real Estate Regulatory Authority). The company/firm is not responsible for the consequences of any action taken by the viewer relying on such material/information provided in the Brochure.







THE BEGINNING OF STRESS-FREE MORNINGS

Driving to work no longer needs to be daunting. Strategically placed, Equa enjoys the best of both worlds; calm & connectivity. A 10 minute drive from the proposed DP road will connect you to EON IT Park, Kharadi.

The seamless connection to Nagar Road gives you the choice of walking or driving to some of the biggest shopping destinations like Amanora, Seasons Mall & Decathlon.

At Equa, you have the best of both the worlds; convenience and connectivity.

The high-life of Kharadi is right at your doorstep.







THE BEGINNING OF AESTHETIC LIVING

Aesthetics go beyond the eye of the beholder.
They encompass all our senses. They allow us
to feel design. Aesthetics allow us to create an
environment that consistently provides
comfort, joy and all the positive stimulations.

Equa is where one can truly experience aesthetics.

- VAASTU COMPLIANT HOMES
- SPACIOUS LOBBY AREA FOR EVERY FLAT
- NO WASTAGE OF INTERNAL SPACE
- * TWO BALCONIES
- WELL SPACED TOWERS
- LESSER HOMES PER FLOOR



THE BEGINNING OF ASPIRATIONS

Some kids dream of becoming astronauts, others may want to be artists. All we can do is nurture their ambitions and encourage them to follow their dreams.

With clubhouse - multipurpose hall & gym, a community of 300+ like-minded families and a plethora of future amenities; we provide your kids an ideal setting to explore their dreams.

Not just the kids, Equa has something for everyone. From delightful get togethers to exciting outdoor family time, Equa provides you with the choicest features to relax and recharge.

At Equa, dreams grow wings.







THE BEGINNING OF LIFESTYLE

A place to strengthen personal bonds; a place to celebrate occasions; a place to spend quality time; our clubhouse & party hall help you appreciate the finer things in life. Additionally, having a fully equipped gymnasium adds to the elation.

Equa gives you every reason to celebrate; and more!



THE BEGINNING OF BALANCE

Every choice you make adds to the balance of your life. At Equa, we have chosen the best for you! Not only does the excellent location bring in seamless connectivity and convenience to your doorstep, but also the vibrant neighbourhood ensures that you have enough options to unwind after work. The on-premise gym only helps you sweat the stress away!

At Equa, we have left no stone unturned to ensure that you get to spend more time with your loved ones creating everlasting memories.

Live a perfectly balanced life at Equa.



WHERE PEACEFUL LIVING TRANSLATES TO TIMELESS BEAUTY





WHERE TIMELESS BEAUTY TRANSLATES TO AN EXPERIENCE







Current Amenities

• Clubhouse with Multipurpose Hall & Gym

Services

- Substation as per MSEDCL Sanction
- Underground Tank and Pumping System
- Sewage Treatment Plant
- Organic Waste Composter
- Fire Fighting System
- DG Backup (Common areas and Amenities)







Future Amenities

- Party lawn
- Stage
- Amphitheatre
- Seating
- Pergolas with Flower Creepers
- Outdoor Gym
- Sculptures
- Plaza
- Walking Track
- Multipurpose Play Court
- Yoga Lawn
- Reflexology Path
- Yoga Deck
- Pavilion
- Outdoor Game Table
- Kids' Play Area



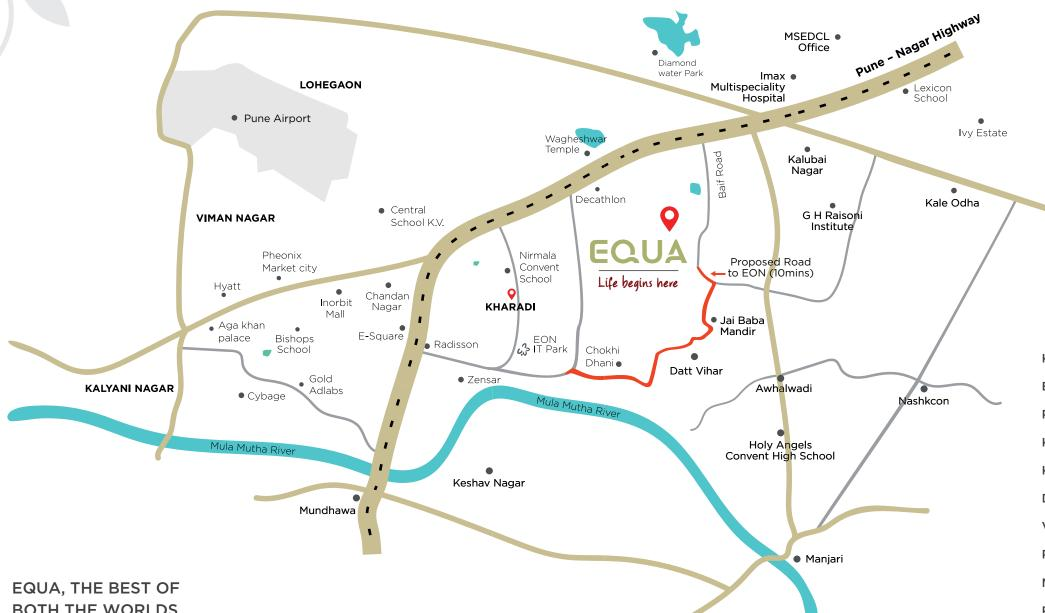


10.7 KM

37.8 KM

4.3 KM

13.4 KM



Map not to scale

BOTH THE WORLDS

Equa is located adjoining Kharadi, one of Pune's fastest growing locales. In proximity to some of Pune's most prime areas, Equa also enjoys a location that is steeped in natural beauty and offers a lifestyle that's well-connected, convenient and yet so very serene.

KHARADI	6.5 KM
EON IT PARK	8 KM
PHOENIX MALL	8.3 KM
KALYANI NAGAR	10.7 KM
KOREGAON PARK	12.5 KM
DECATHLON	2.0 KM
VIMAN NAGAR	9.1 KM
PUNE AIRPORT	11.8 KM
MAGARPATTA CITY	11.8 KM
RANJANGAON	37.8 KM
CHOKI DHANI	3.2 KM

BJS COLLEGE

AMANORA CITY

D.Y. PATIL COLLEGE 12.1 KM

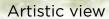




MASTER PLAN











FLOOR PLANS

EQUA Life begins here



FLOOR PLANS



1st FLOOR - WING F

Flat No.	Flat Type	Flat Carpet	Balcony Carpet	Terrace Carpet	Terrace Garden Carpet	Total Carpet Area (Sq.m)	Total Carpet Area (Sq.ft)
101	2 BHK	49.64	8.87	10.41	26.08	95	1023
102	2 BHK	49.64	8.87	14.63	-	73.14	787
103	2 BHK	46.02	4.96	5.84	-	56.82	612
104	2 BHK	49.92	9.10	18.22	-	77.24	831
105	2 BHK	49.92	9.10	13.99	18.31	91.32	983
106	2 BHK	46.02	4.96	-	18.86	69.84	752



SERVICES SERVIC

1st FLOOR - WING G

Flat Type	Flat Carpet	Balcony Carpet	Terrace Carpet	Terrace Garden Carpet	Total Carpet Area (Sq.m)	Total Carpet Area (Sq.ft)
2 BHK	49.64	8.87	10.41	18.31	87.23	939
2 BHK	49.64	8.87	14.63	-	73.14	787
2 BHK	46.02	4.96	5.84	-	56.82	612
2 BHK	49.92	9.10	18.22	-	77.24	831
2 BHK	49.92	9.10	13.99	26.08	99.09	1067
2 BHK	46.02	4.96	-	18.86	69.84	752
	2 BHK 2 BHK 2 BHK 2 BHK 2 BHK	Flat Type Flat Carpet 2 BHK 49.64 2 BHK 49.64 2 BHK 46.02 2 BHK 49.92 2 BHK 49.92	Flat Type Flat Balcony Carpet 2 BHK 49.64 8.87 2 BHK 49.64 8.87 2 BHK 46.02 4.96 2 BHK 49.92 9.10 2 BHK 49.92 9.10	Carpet Carpet Carpet 2 BHK 49.64 8.87 10.41 2 BHK 49.64 8.87 14.63 2 BHK 46.02 4.96 5.84 2 BHK 49.92 9.10 18.22 2 BHK 49.92 9.10 13.99	Flat Type Flat Carpet Balcony Carpet Terrace Garden Carpet 2 BHK 49.64 8.87 10.41 18.31 2 BHK 49.64 8.87 14.63 - 2 BHK 46.02 4.96 5.84 - 2 BHK 49.92 9.10 18.22 - 2 BHK 49.92 9.10 13.99 26.08	Flat Type Flat Carpet Balcony Carpet Terrace Carpet Terrace Garden Carpet Total Carpet Area (Sq.m) 2 BHK 49.64 8.87 10.41 18.31 87.23 2 BHK 49.64 8.87 14.63 - 73.14 2 BHK 46.02 4.96 5.84 - 56.82 2 BHK 49.92 9.10 18.22 - 77.24 2 BHK 49.92 9.10 13.99 26.08 99.09



FLOOR PLANS





2nd, 3rd, 4th, 5th, 6th, 8th, 10th, 12th, 13th (TYPICAL FLOOR) WING F & G

Carpet Area							
Flat No.	Flat Type	Flat Carpet	Balcony Carpet	Total Carpet Area (Sq.m)	Total Carpet Area (Sq.ft)		
201. 301. 401. 501. 601. 801. 901. 1001. 1201. 1301	2 BHK	49.64	8.87	58.51	630		
202, 302, 402, 502, 602, 802, 902, 1002, 1202, 1302	2 BHK	49.64	8.87	58.51	630		
203, 303, 403, 503, 603, 803, 903, 1003, 1203, 1303	2 BHK	46.02	4.96	50.98	549		
204, 304, 404, 504, 604, 804, 904, 1004, 1204, 1304	2 BHK	49.92	9.10	59.02	635		
205, 305, 405, 505, 605, 805, 905, 1005, 1205, 1305	2 BHK	49.92	9.10	59.02	635		
206, 306, 406, 506, 606, 806, 906, 1006, 1206, 1306	2 BHK	46.02	4.96	50.98	549		









7th & 11th (REFUGE FLOOR) WING F & G

	C	Carpet Area	Э		
Flat No.	Flat Type	Flat Carpet	Balcony Carpet	Total Carpet Area (Sq.m)	Total Carpet Area (Sq.ft)
701, 1101	2 BHK	49.64	8.87	58.51	630
702, 1102	2 BHK	49.64	8.87	58.51	630
		R	EFUGE	AREA	
704	2 BHK	63.77	9.10	72.87	784
705, 1105	2 BHK	49.92	9.10	59.02	635
706, 1106	2 BHK	46.02	4.96	50.98	549
					N





ISOMETRIC VIEWS



1st FLOOR - WING F

		(
Flat No.	Flat Type	Flat Carpet	Balcony Carpet	Terrace Carpet	Terrace Garden Carpet	Total Carpet Area (Sq.m)	Total Carpet Area (Sq.ft)
104	2 BHK	49.92	9.10	18.22	-	77.24	831

2 BHK APARTMENT VIEW



1st FLOOR - WING G

		(
Flat No.	Flat Type	Flat Carpet	Balcony Carpet	Terrace Carpet	Terrace Garden Carpet	Total Carpet Area (Sq.m)	Total Carpet Area (Sq.ft)
104	2 BHK	49.92	9.10	18.22	-	77.24	831

ISOMETRIC VIEWS

2 BHK



2nd, 3rd, 4th, 5th, 6th, 8th, 10th, 12th, 13th (TYPICAL FLOOR) WING F & G

	c	arpet Are	ea		
Flat No.	Flat Type	Flat Carpet	Balcony Carpet	Total Carpet Area (Sq.m)	Total Carpet Area (Sq.ft)
204, 304, 404, 504, 604, 804, 904, 1004, 1204, 1304	2 BHK	49.92	9.10	59.02	635

Furniture layouts are made for better understanding of space utilisation of the apartment. However, for exact room nomenclature and sizes please refer the foor plans.

The developer shall not provide any of the furnitures, textures and settings shown in the image.

Disclaimer: 12th and 13th floor are future development. Hence, not open for sale.

3 BHK APARTMENT VIEW



7th & 11th (REFUGE FLOOR) WING F & G

	C	arpet Area	a		
Flat No.	Flat Type	Flat Carpet	Balcony Carpet	Total Carpet Area (Sq.m)	Total Carpet Area (Sq.ft)
704	2 BHK	63.77	9.10	72.87	784

Furniture layouts are made for better understanding of space utilisation of the apartment. However, for exact room nomenclature and sizes please refer the foor plans. The developer shall not provide any of the furnitures, textures and settings shown in the image.

Disclaimer: 12th and 13th floor are future development. Hence, not open for sale.

BEAUTIFUL, INSIDE



SPECIFICATIONS

BUILDING STRUCTURE

• Earthquake resistant RCC framed structure

PAINTING

- Internal Paint Oil Bound Distemper
- External Paint Acrylic Paint
- M S Oil Paint

LIFTS

- · High-speed elevators with power backup
- 2 elevators per wing

WINDOWS

- Aluminium windows with mosquito net provision
- Sliding door for attached terrace
- · MS railing for attached terrace
- · Safety grill for windows

DOORS

- All doors are laminated on both sides with SS Hardware Fitting
- Granite door-frames for toilets & dry balcony

BRICK WORK

AAC blocks

TOILETS

- Premium Jaquar series CP Fittings & Parryware/Kohler series sanitary Fittings
- · Provision of exhaust fan in toilet

KITCHEN

- Granite platform with dado tiling & SS sink
- Provision for exhaust fans

ELECTRIFICATION

- Provision for TV point in living room and master bedroom
- Power backup for lift and common areas
- · Provision for Wi-Fi in entire house
- Provision for inverter unit backup
- AC provision for Master bedroom

FLOORING

- Vitrified Flooring 600x600 in Hall, Kitchen & Dinning
- Vitrified Flooring 600x600 in Other Bedroom & Typical Lobby
- Wooden Effect Vitrified Flooring 600x 600 in Master Bedroom
- Ceramic Flooring 300x300 in Toilet
- Dado Tile 300x600 in Toilet & Kitchen
- Ceramic Flooring 600x600 in Attached Terrace

